SEC Heat Exchangers



high efficiency Condensing Economizers




CONDENSING ECONOMIZERS – KEY TO A SUCCESSFUL HEAT RECOVERY PROJECT

Energy costs are the highest in recent history. Implementation of efficiencies in thermal processes is a vital element in streamlining rising energy costs.

Installation of condensing economizers can help companies improve overall heat recovery and steam system efficiency by up to 20% (in standard applications). In the boiler room eLINE economizers transfer their waste heat to either the feed water or combustion air pre-heaters, essentially converting standard boilers into condensing boilers.

Covering a wide range of boiler sizes (from 500 MBTUH to up to 20 500 MBTUH), the eLINE delivers real energy and cost savings for commercial and industrial installations.



eLINE economizers from SEC are an integral part of any efficiency improvement program. The total range includes 7 economizer models.

eLINE features and benefts:

- » increased system efficiency
- » real energy and cost savings
- » converts standard boilers into condensing boilers
- » increases existing boiler efficiency by up to 20%
- » feasible for boiler systems ranging from 500 MBTUH to 20 500 MBTUH
- » unique tube design for optimal thermal performance
- » easy installation, low maintenance

Typical economizer applications include:

- » district heating systems
- » greenhouses
- » food processing plants
- » pulp and paper mills
- » textile plants
- » dairy processing facilities
- » hospitals
- » hotels

MONEY SAVINGS WITH eLINE ECONOMIZERS !!!

Approximate energy savings achieved with E20.1 economizer model:

INPUT DATA

HOT WATER INLET TEMPERATURE 86°F 428°F FLUE GAS TEMPERATURE **BOILER INPUT**

4 952 MBTUH

BOILER OPERATING TIME 8 400 h/yr (full load operation) **ENERGY SAVING**

(85 SCFM /145 m3/h – natural gas flow) 15.7% (ref. chart 1 – see opposite)

PAYBACK SUMMARY

ANNUAL NATURAL GAS SAVINGS 191 226 m³ ANNUAL CO, REDUCTION 843 161 lb 149 156 USD* ANNUAL COST SAVINGS

*(natural gas avg price = 0.78 USD /m³)

eLINE PERFORMANCE CHART

Entry data: Nominal boiler input: 4 952 MBTUH Nominal boiler efficiency: 80% Water inlet temperature: 86°F Flue gas temperature: 428°F

STEP 1 Determine your boiler capacity on the horizontal axis labeled "kW" – for sample purposes we have chosen 4 952 MBTUH boiler, ref point **1**.

STEP 2

Find points where the red line crosses with water inlet temperature indications (arched colored lines). Assuming water inlet temperature is 86°F, intersections points are marked 2 and 4. Corresponding horizontal lines and points marked 3 and 5 indicate overall boiler efficiency to be 95.7% and 94.5% respectively. Associated energy savings are as follows: • 15.7% for E20.1 model (95.7% - 80% = 15.7%) and • 14.5% for E16.1 model (94.5% - 80% = 14.5%)

STEP 3

Intersection points 6 and 8 and corresponding horizontal lines pointing to 7 and 9 show pressure drop values for the given boiler capacity. For E20.1 model – pressure drop of 0.15 in H₂O For E16.1 model – pressure drop of 0.22 in H₂O

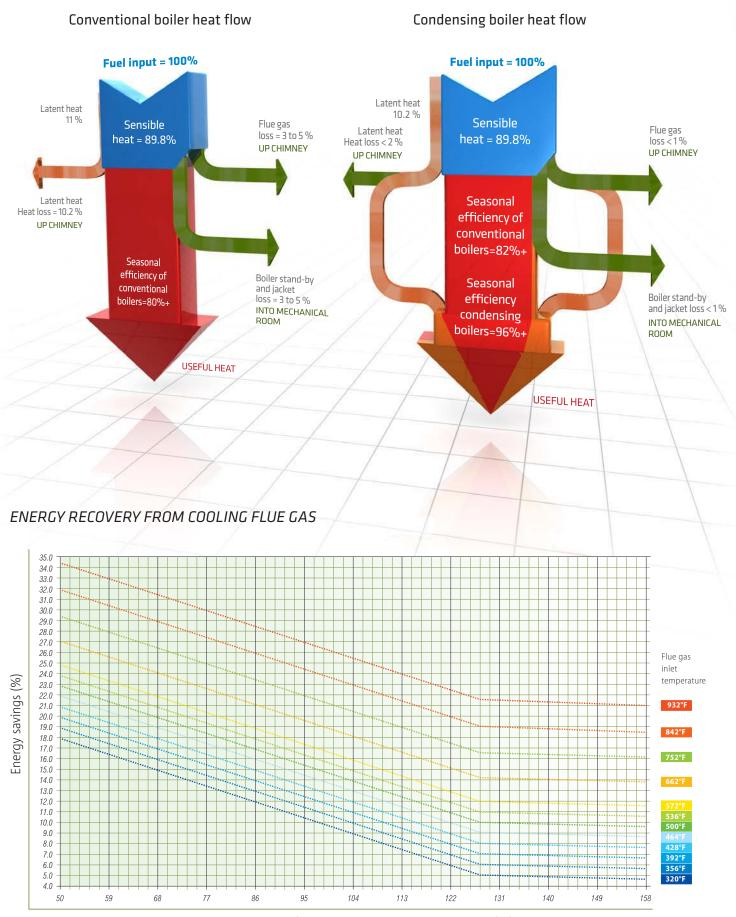
Conclusion:

The sample case above shows 2 economizer models E16.1 and E20.1 as possible solutions. The E20.1 model has a higher efficiency and lower pressure drop compared to E16.1, therefore is an overall better choice.





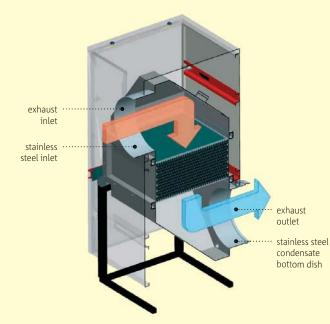
Boiler efficiency: 80% (before installing economizer) Flue gas temp.: 428°F Fuel: Methane CH₄ - λ



Temperature of hot water entering the economizer (°F)

The economizer's simple technology and lack of moving parts gives it a very long and relatively maintenance-free life cycle. Simple paybacks for condensing economizers are often less than 2 years.

The unique design of the heat exchanger tubes, the so-called "tear-drop" shape, guarantees maximum heat transfer surface contact with the flue gas, while decreasing the creation of flow wakes. The tubes are strategically positioned in a matrix to optimize the thermodynamic process, by inducing gas turbulence and increasing the heat transfer rate, and minimizing overall gas pressure drops through the system.



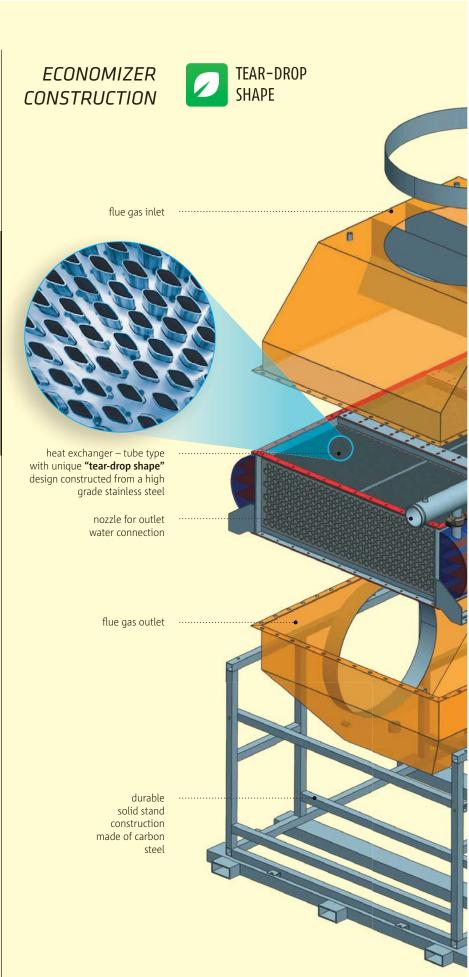
The stainless steel durable construction is designed to withstand the corrosive effects of condensing flue gases, and is insulated to minimize heat losses.



ECONOMIZER CONSTRUCTION MATERIAL:

- stainless steel 316L or 304L
- for economizers working with gas-fired boilers
- stainless steel 904L
- for economizers working with heavy-oil fired boilers (optional)

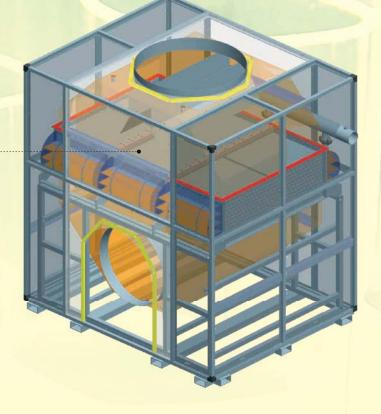
WORKING PRESSURE 160 PSI



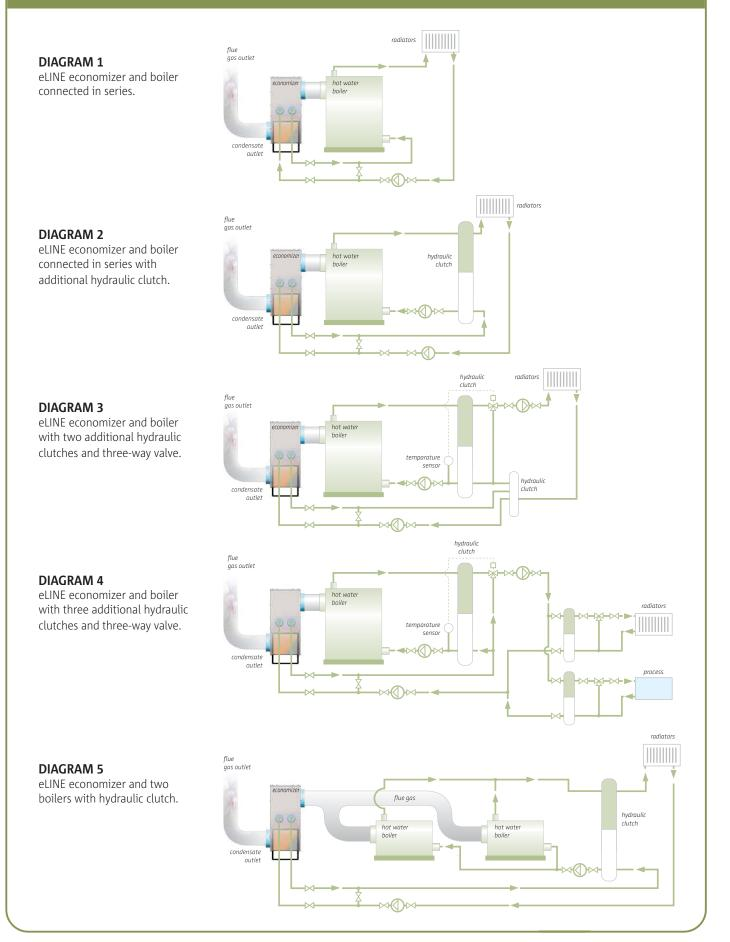
eLINE casing – easily removable metal panels insulated with mineral wool allow for inside surface inspection and cleaning

> • nozzle for inlet water connection

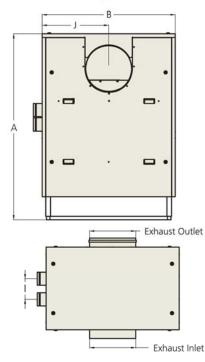
> > eLINE model E 35.1 in its casing

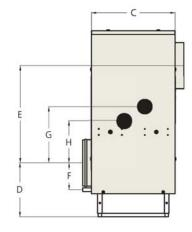


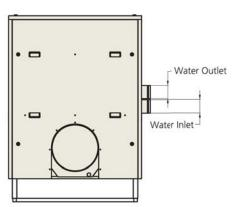
INSTALLATION DIAGRAMS – DIFFERENT ARRANGEMENTS



Technical Product Specifications









Connection dimensions

Model	Nominal	Exhaust Inlet		Exhaust	Outlet	Water	Inlet	Water (Dutlet	Drain Nozzle		
			ømm						mm			
E 8.1	150 - 250	500 - 850	200	8	200	8	DN65	2-1/2	DN65	2-1/2	DN20	3/4
E 12.1	200 - 500	650 - 1 700	300	12	300	12	DN65	2-1/2	DN65	2-1/2	DN20	3/4
E 15.1	450 - 1 200	1 500 - 4 100	400	16	400	16	DN100	4	DN100	4	DN20	3/4
E 16.1	1 100 - 1 500	3 750 - 5 100	400	16	400	16	DN100	4	DN100	4	DN20	3/4
E 20.1	1 400 - 2 000	4 800 - 6 850	500	20	500	20	DN150	6	DN150	6	DN20	3/4
E 28.1	3 000 - 4 000	10 240 - 13 650	700	28	700	28	DN150	6	DN150	6	DN50	2
E 35.1	4 500 - 6 000	13 650 - 20 475	900	35	700	28	DN150	6	DN150	6	DN50	2

Larger sizes (multiple-units) or custom-designed economizers available upon individual request.

Dimensions

			В		с		D				E		5		G		н					
Model							min.		max.		E		· ·				<u></u>					
E 8.1	1 228	48.35	848	33.39	356	14.02	387	15.24	587	23.11	650	25.59	132	5.20	381	15.00	257	10.12	142	5.59	424	16.69
E 12.1	1 424	56.06	848	33.39	546	21.49	437	17.20	737	29.02	750	29.53	182	7.17	431	16.97	307	12.09	142	5.59	424	16.69
E 15.1	1 614	63.54	1 154	45.43	726	28.58	468	18.43	868	34.17	838	32.99	232	9.13	481	18.94	357	14.06	180	7.08	577	22.72
E 16.1	1 614	63.54	1 154	45.43	926	36.45	468	18.43	868	34.17	838	32.99	232	9.13	481	18.94	357	14.06	205	8.07	577	22.72
E 20.1	1 828	71.97	1 450	57.09	926	36.45	538	21.18	1 038	40.87	948	37.32	282	11.10	531	20.91	407	16.02	234	9.21	725	28.54
E 28.1	2 170	85.44	1 440	56.70	1 690	66.54	681	26.81	681	26.81	1 548	60.95	225	8.86	1 0 4 5	26.77	845	33.27	185	7,28	720	28.35
E 35.1	2 170	85.44	2 060	81.10	1 690	66.54	681	26.81	681	26.81	1 548	60.95	225	8.86	1 0 4 5	26.77	845	33.27	185	7,28	1 0 3 0	40.55

SEC is a designer and manufacturer of heat exchangers and heat transfer systems. Over the years, our creativity and engineering expertise have resulted in a comprehensive line of products utilizing advanced thermal processes and technologies.

We are certified by renowned international inspection authorities. Our quality process and management systems fulfill the requirements of ISO 9001 Quality Management System. **SEC** heat exchangers are designed, tested and manufactured in accordance with ASME (Section IV and VIII) and PED (97/23/UE) regulations.



SEC Heat Exchangers 2546 Iona Road Belfast, PE COA 1A0 t. 902.659.2424 f. 902.659.2800 info@secheatexchangers.com www.heatexchangers.ca

_		
/)
	Authorized Representative	
	Authorized Representative	